Stellar hardening of massive black hole binaries: the impact of the host rotation

Ludovica Varisco,^{1*} Elisa Bortolas,^{1,2} Massimo Dotti,^{1,2,3} and Alberto Sesana¹

¹Dipartimento di Fisica "G. Occhialini", Università degli Studi di Milano-Bicocca, Piazza della Scienza 3, I-20126 Milano, Italy

²INFN, Sezione di Milano-Bicocca, Piazza della Scienza 3, I-20126 Milano, Italy

³INAF, Osservatorio Astronomico di Brera, Via E. Bianchi 46, I-23807, Merate, Italy

Accepted XXX. Received YYY; in original form ZZZ

ABSTRACT

Massive black hole binaries (MBHBs) with masses of ~ 10^4 to ~ 10^{10} M_{\odot} are one of the main targets for currently operating and forthcoming space-borne gravitational wave observatories. In this paper, we explore the effect of the stellar host rotation on the bound binary hardening efficiency, driven by three-body stellar interactions. As seen in previous studies, we find that the centre of mass (CoM) of a prograde MBHB embedded in a rotating environment starts moving on a nearly circular orbit about the centre of the system shortly after the MBHB binding. In our runs, the oscillation radius is ≈ 0.25 (≈ 0.1) times the binary influence radius for equal mass MBHBs (MBHBs with mass ratio 1:4). Conversely, retrograde binaries remain anchored about the centre of the host. The binary shrinking rate is twice as fast when the binary CoM exhibits a net orbital motion, owing to a more efficient loss cone repopulation even in our spherical stellar systems. We develop a model that captures the CoM oscillations of prograde binaries; we argue that the CoM angular momentum gain per time unit scales with the internal binary angular momentum, so that most of the displacement is induced by stellar interactions occurring around the time of MBHB binding, while the subsequent angular momentum enhancement gets eventually quashed by the effect of dynamical friction. The effect of the background rotation on the MBHB evolution may be relevant for LISA sources, that are expected to form in significantly rotating stellar systems.

Key words: gravitational waves – black hole physics – Galaxy: kinematics and dynamics – methods: numerical – stars: black holes – stars: kinematics and dynamics

1 INTRODUCTION

In the past two decades massive black holes (MBHs) have been recognized as an integral component of the galaxy formation and evolution process (e.g. Croton et al. 2006; Hopkins et al. 2008). Dark massive compact objects (i.e. MBHs) have been observed to be ubiquitous in galaxy centers (see Kormendy & Ho 2013, and references therein) and their black hole nature have been recently corroborated by the Event Horizon Telescope observations of the nucleus of M87 (Event Horizon Telescope Collaboration et al. 2019).

In the hierarchical clustering scenario, these MBHs grow along the cosmic history together with their galaxy hosts, increasing their mass primarily via accretion of cold gas promoted by secular instabilities within the galactic potential and/or by mergers with other galaxies (e.g. Kauffmann & Haehnelt 2000; Volonteri et al. 2003). In this scenario, following the merger of two galaxies each hosting a MBH, a MBH binary (MBHB) is expected to form (Begelman et al. 1980). The dynamical evolution of MBHBs has received a lot of attention in recent years, owing to the possibility of revealing their gravitational wave (GW) signals with current pulsar timing array (PTA) experiments (Desvignes et al. 2016; Reardon et al. 2016; Perera et al. 2019; Arzoumanian et al. 2020), sensitive to MBHBs of ~ $10^9 M_{\odot}$ at z < 1 (Sesana et al. 2008a), and with the planned Laser Interferometer Space Antenna (LISA, Amaro-Seoane et al. 2017), which will detect coalescing MBHBs with masses in the range $10^3 M_{\odot} - 10^7 M_{\odot}$ anywhere in the Universe (Klein et al. 2016).

The 'vanilla' evolution of MBHBs has been laid out already in (Begelman et al. 1980). In the aftermath of a galaxy merger, dynamical friction (against stars, gas and dark matter) efficiently brings the two MBHs hosted by the parent galaxies to the center of the merger remnant. When the two MBHs feel each other potential, they form a bound binary which responds to the collective torque of the large scale distribution of matter as a single object, making dynamical friction inefficient. For typical MBHs of $10^6 M_{\odot} - 10^9 M_{\odot}$, this occurs at ~ 1 - 10 pc, whereas GW emission can only drive the system to coalescence in less than an Hubble time from a separation of few milliparsecs (e.g. Sesana et al. 2007). The bridging of the

^{*} E-mail: l.varisco4@campus.unimib.it

three order of magnitude gap in between goes under the name of final parsec problem (Milosavljević & Merritt 2003), and its solution relies on the local interaction of the binary with its immediate dense surrounding of stars and gas (see Dotti et al. 2012, for a review).

Since the 90's it has been realized that three-body interactions between the MBHB and stars intersecting its orbit can efficiently extract energy and angular momentum from the binary: which is known as slingshot mechanism (Mikkola & Valtonen 1992; Quinlan 1996). Shrinking the binary by orders of magnitudes to prompt a GW driven coalescence, however, requires to supply the system with a mass in stars which is several time larger than its own mass (Merritt & Milosavljević 2005) in a 'cosmologically short' timescale (i.e. \leq Gyr). Since stars interacting with the MBHB are expelled from the core of the galaxy, the coalescence of MBHBs require an efficient mechanism to repopulate stars on orbits intersecting the binary path, i.e. the binary loss cone. In spherically symmetric stellar systems the loss cone repopulation relies on two-body relaxation, and for typical galaxies it turns out to be of the order of the Hubble time or longer (Milosavljević & Merritt 2001).

This observation has triggered both (semi)analytical (e.g. Merritt & Poon 2004; Vasiliev & Merritt 2013) and numerical (e.g. Berczik et al. 2006; Preto et al. 2011; Khan et al. 2011, 2013; Gualandris et al. 2017; Bortolas et al. 2018a) investigations of MBHB evolution in more realistic stellar systems, including flattening, traxiality and rotation, which are expected as a result of the merger of the progenitor galaxies (e.g. Bortolas et al. 2018b). The general consensus emerging from this body of work is that the bulge resulting from a galaxy merger has enough level of triaxiality to allow loss cone repopulation in a relatively short timescale,¹ leading to final coalescence on timescales of Gyrs or less (Vasiliev et al. 2015).

Besides geometry (sphericity, axisimmetry, triaxiality), another fundamental property of a stellar bulge that can influence the evolution of the hosted MBHB is net rotation. It is in fact known that retrograde stars extract more efficiently angular momentum leading to eccentricity growth, whereas prograde stars promote circularization² (Sesana et al. 2011). Moreover, a MBHB embedded in retrograde stellar systems secularly change its orbital plane to align its orbital angular momentum to that of the stars (Gualandris et al. 2012). The importance of these findings stem from the fact that GW emission is much more efficient in eccentric binaries (Peters 1964), thus significantly reducing MBHB merger timescales. Moreover, LISA will have the capability of measuring the MBHB eccentricity (Nishizawa et al. 2016), thus providing important information in the reconstruction of the dynamical processes driving the pairing and hardening phase.

The aforementioned early results have been subsequently more rigorously formalized in Rasskazov & Merritt (2017) and extensively investigated numerically in Holley-Bockelmann & Khan (2015); Mirza et al. (2017) and Khan et al. (2020). These latter works found that the center of mass (CoM) of a prograde binary within rotating systems does not stay put in the centre (except for the traditional Brownian motion that was already studied e.g. by Merritt 2001; Chatterjee et al. 2003; Milosavljević & Merritt 2003; Bortolas et al. 2016), but starts to move in approximately circular

orbits around the CoM of the stellar system. Contextually, the binary is found to shrink more effectively. Since in those simulations the stellar system is also flattened by rotation, it is not clear whether those effects are purely induced by rotation, and their physical origin has not been investigated in depth.

In this paper we perform a detailed study of the wandering of the MBHB CoM in a rotating stellar system. By means of controlled N-body experiments that keep the shape of the stellar distribution spherically symmetric while introducing net rotation, we isolate the role of rotation in the dynamical evolution of the MBHB CoM and build a sound analytical model that describes the outcome of the simulations. The paper is organized as follows. The setup of our N-body experiments is described in Section 2 and the resulting MBHB CoM evolution is presented in Section 3 and modeled analytically in Section 4. Finally, we discuss the relevance of this physical mechanism for real-life astrophysical systems in Section 5.

2 SIMULATIONS SETUP

In order study the effects of the system rotation on the evolution of MBHBs, we chose to initialize the host system as a spherically symmetric distribution of stars. This allows us to isolate the effect of the system rotation from the impact of galaxy morphology, thus preventing the MBHB evolution to be affected by the combined effect of both rotation and deviation from spherical symmetry. The host system is first initialized following an Hernquist (1990) density profile:

$$\rho(r) = \frac{M_{\text{tot}}}{2\pi} \frac{r_0}{r} \frac{1}{(r_0 + r)^3} \tag{1}$$

with total mass of stars M_{tot} , inner density slope $\gamma = 1$ and scale radius r_0 . We set our model units (MU) such that $M_{\text{tot}} = G = r_0 = 1$, with G gravitational constant.

The stellar velocities are initialized at equilibrium in the potential well generated by the stellar distribution itself and by a primary massive black hole (MBH) of $M_{\bullet} = 0.005 M_{\text{tot}}$, at rest in the origin of the system.

We introduced rotation in our model following the same procedure adopted by Khan et al. (2020), i.e. by flipping the z-component of the angular momentum (L_z) of particles with initially negative L_z , for the co-rotating cases, and flipping those with positive initial L_z , for the counter-rotating case. In principle we could initialize a flattened system with a morphology directly linked to the degree of rotation by sampling a distribution function of the form $f(E, L_z)$, as done, e.g., in Wang et al. (2014). We however decided to enforce the spherical symmetry of the stellar spatial distribution, to isolate the effect of rotation only, as clarified above. A secondary MBH is introduced in the system at an initial separation of r_0 with initial tangential velocity equal to 70% the circular velocity at r_0 and with null radial velocity. In all simulations, the angular momentum of the MBH pair is initially perfectly aligned (or anti-aligned, for the counter-rotating case) with the system angular momentum.

We performed a suite of direct summation N-body simulations varying the mass resolution (i.e. the total number of particles N) and the binary mass ratio $q \le 1$ (q = 1, 0.25). The simulations initializing parameters are summarized in Tab. 1. The labels of the runs are assigned so that the trailing capital letter refers to whether the (spherical) host system rotation is prograde ('P') or retrograde ('R') with respect to the MBHB initial orbit; the subsequent number indicates the number of particles in the simulation (1 for N = 256 k, 2 for N = 512 k and 3 for N = 1 M); finally, the letter 'e' refers to

¹ This is because in a triaxial potential individual orbits do not preserve their angular momentum and can diffuse into the loss cone over timescales which are much shorter than two body relaxiation time.

² Assuming a cartesian reference centered in the MBHB center of mass, and the binary orbiting in the x - y plane, a prograde (retrograde) star has the *z* component of its angular momentum aligned (antialigned) to the MBHB angular momentum.

Table 1. Parameters of the simulations presented in this work. The model names have been chosen as follows: the capital letter 'P' refers to prograde rotators while 'R' refers to the retrograde rotators, the number indicates number of particles of the simulation (1 for N = 256 k particles, 2 for N = 512 k particles and 3 for N = 1 M particles); finally, the letter 'e' refers to equal mass binaries (q = 1) while 'u' indicates unequal mass binaries (q = 0.25). See the text for more details.

Model	Ν	q	Rotation
P1e	256 k	1	co-rotating
P1u	256 k	0.25	co-rotating
P2e	512 k	1	co-rotating
P2u	512 k	0.25	co-rotating
P3e	1 M	1	co-rotating
P3u	1 M	0.25	co-rotating
R2e	512 k	1	counter-rotating
AP3e	1 M	1	co-rotating, anchored

equal mass MBHs (q = 1) while 'u' indicates unequal mass MBHs (q = 0.25). Note that the parameters of run P3e and P3u are similar to the runs $P_{1.00}$ and $P_{0.25}$ in Khan et al. (2020). In particular, the aforementioned runs present the same total number of particles (N = 1M) and the same MBH mass ratios (q = 1 and q = 0.25, respectively). However, it is important to remember that the main difference of our work with respect to Khan et al. (2020) consists in the different geometry of the host system: while Khan et al. (2020) study the evolution of a MBHB in a rotating flattened Dehnen profile (with $\gamma = 1$ and with a minor to major axis ratio of 0.8), we study how a MBHB evolve in a spherical rotating stellar system. This is because we are interested in investigating the effect of the pure net system rotation on the MBHB evolution and hardening, and the introduction of a flattening would entangle the interpretation of our results.

We additionally performed a simulation with the same parameters as the P3e model (i.e. the highest resolution simulation with equal-mass binary co-rotating with the spherical stellar distribution) in which we forced the binary to stay anchored in the center of the system; we labelled this run as AP3e. More specifically, we took the snapshot at time t = 30.375 (shortly after the formation of the bound binary): at this time we restarted the run forcing the binary centre of mass to sit at the centre of the system. Every $\Delta t = 1.5625 \times 10^{-2}$ we recursively computed the centre of mass position and velocity of all particles (excluding the MBHs) within $2.35r_0$, which roughly coincides with the half mass radius of the system.³ Then, we set the centre of mass position and velocity of the binary equal to the aforementioned one for the entire duration of the run. Note that the recentering significantly slowed down the integration: for this, AP3e was only evolved for $t \approx 45$ time units after the restart, while all other runs were evolved for at least 160 time units.

The initial conditions were evolved using the direct-summation N-body code HiGPUs, designed to run on GPU accelerators. HiGPUs features a very accurate, sixth order Hermite scheme with block time-steps (Capuzzo-Dolcetta et al. 2013). The computation of the timestep is performed by combining the fourth and sixth order Aarseth criterion (Aarseth 2003; Nitadori & Makino 2008), with the respective accuracy parameters equal to 0.01, 0.45. We set the softening parameter $\epsilon = 10^{-4}$ for star-star interactions, $\epsilon = 10^{-6}$ for MBH-MBH interactions, while the softening for mixed stellar-

Table 2. For each run, the binary CoM radius is averaged over the time interval from t = 75, where all models have settled around a nearly constant value, to t = 175. The binary influence radius is computed using the definition in Eq. 3 and averaged over the same time interval of $R_{\rm b}$, while the Brownian radius is computed via Eq. 5, as better detailed in the text.

Model	Binary CoM final radius (MU)	Binary influence radius (MU)	Binary Brownian radius (MU)
P1e	0.047	0.22	0.011
P1u	0.020	0.16	0.014
P2e	0.058	0.22	0.008
P2u	0.012	0.16	0.010
P3e	0.065	0.22	0.006
P3u	0.026	0.15	0.007
R2e	0.010	0.20	0.008

MBH interactions is set equal to the geometric average of the two. For a typical run with 1M particles, evolved for ≈ 200 time units, the wall clock time needed is ≈ 110 hours, using one node equipped with two NVIDIA TeslaTM V100 GPUs, and four cpu cores.

3 RESULTS

3.1 Evolution of the orbital parameters

Fig. 1 shows the evolution of the MBHB properties as a function of time, and specifically the binary eccentricity e and the inverse of its semi-major axis, 1/a. The dashed vertical lines indicate the binary formation time $t_{\rm bf}$, chosen as the instant at which a bound Keplerian binary forms. Note that the eccentricity and semimajor axis are computed as the standard Keplerian parameters from the binary formation time. Prior to that, these quantities are evaluated as:

$$a_{\text{unbound}} = \frac{r_a + r_p}{2}$$

$$e_{\text{unbound}} = \frac{r_a - r_p}{r_a + r_p}$$
(2)

where r_p and r_a respectively represent the pericentre and apocentre separations, computed once for each complete radial oscillation.

Fig. 1 shows the different stages characterizing the MBHs orbital evolution. Initially, the MBHs mutual separation is reduced via dynamical friction (Chandrasekhar 1943). In our models, the two MBHs are initially placed at a relatively small separation, thus this phase is very short, and it ends roughly with the formation of a bound binary. When the binary reaches a separation comparable to the MBHB influence radius, defined as the radius of a sphere containing twice the MBHB mass in stars:

$$M_*(r < r_{\rm inf}) = 2M_b \tag{3}$$

three body scatterings with stars start to efficiently extract energy and angular momentum from the binary, adding up to the effect of dynamical friction and excavating a core in the stellar density profile (e.g. Milosavljević & Merritt 2003; Sesana et al. 2008b); the scouring of the density profile in time is shown in Fig. 2 for model P3e. The MBHB eventually reaches the hard binary separation a_h , i.e. the separation at which the binary binding energy exceeds the kinetic energy of the field stars:

$$a_h = \frac{GM_2}{4\sigma_*^2} \tag{4}$$

where M_2 is the mass of the secondary MBH and σ_* is the velocity

³ The recentering is performed 5 times per step, with the binary centre of mass as the initial guess.

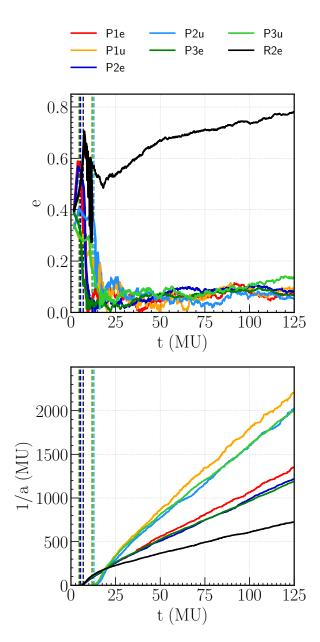


Figure 1. Time evolution of eccentricity (upper panel) and inverse semimajor axis (bottom panel) for each simulation. Note that prior to the binary formation time (indicated with a vertical dashed line) the binary orbital parameters are computed via Eq. 2, while the standard Keplerian parameters are shown after the binary formation time.

dispersion of field stars. At this stage, the binary hardening occurs by stellar interactions only, and the binary hardens at a slower pace, until it reaches the separation at which GWs start to dominate its evolution.⁴

Fig. 1 shows that the dynamical friction (DF) driven inspiral is more efficient for equal mass binaries, as the intruding MBH has a larger mass. After the binary formation, the binary tends

⁴ Note that the integrator implements a purely Newtonian approach and the GW phase cannot be followed in the current setup.

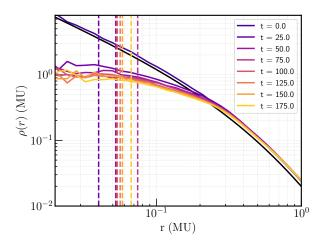


Figure 2. Evolution of the stellar density profile at different simulated times for model P3e. Density profiles are drawn at six different times: from the dark purple line at t = 0 to the yellow line at t = 150. Each profile was obtained averaging over five subsequent time-steps. The black solid line is the initialized theoretical Hernquist profile. The vertical dashed lines, with the same color code of the density profiles, indicate the binary CoM radius at the corresponding time. The position of the binary CoM is not shown for t = 0 since a bound binary has not formed yet. It is evident that, even though at larger radii all the profiles are consistent with the model, the central density is progressively reduced with time as an effect of slingshot interactions; the binary CoM always remains within the carved, almost constant density inner region.

to circularize in all the prograde models. In the retrograde rotators instead the binary eccentricity follows a significantly different trend: after a short phase of slow decrease, *e* starts rising and it reaches $e \simeq 0.8$ by the end of the run. This result is aligned with what found in previous studies addressing the binary eccentricity evolution in rotationally supported systems (e.g. Gualandris et al. 2012) in which the perturber interacts with stars with a net tangential (prograde or retrograde) motion. The evolution of the inverse semi-major axis, showed in the lower panel of Fig. 1, is an important measure of the binary energy change as a function of time. All the simulated models follow a similar qualitative evolution: once the binary forms, the inverse semi-major axis undergoes a short phase of fast increase after which it increases almost linearly with time. As expected, the models with lower mass-ratio show a faster binary shrinking compared to the corresponding equal mass case (Sesana et al. 2006).

In all runs, the slight dependence of the shrinking efficiency on the total number of particles may be at least partially ascribed to two-body relaxation, which refills the binary loss cone more efficiently for the less resolved runs. We would like to stress once more that, in our runs, the idealized assumption of spherical symmetry in the mass distribution is made in order to isolate the impact of the system rotation on the binary shrinking rate; deviations from sphericity would tangle the interpretation of our results, as global gravitational torques induced by a non-spherical morphology would non-trivially impact the evolution of the binary hardening; the impact of rotation and axisymmetry combined have been investigated in Holley-Bockelmann & Khan (2015); Mirza et al. (2017); Khan et al. (2020). It is important to note that the counter-rotating case shows a significantly lower binary hardening compared to all the co-rotating models. This aspect is better dissected in the sections below.

3.2 Center of mass evolution

In line with previous literature on the topic (Holley-Bockelmann & Khan 2015; Mirza et al. 2017; Khan et al. 2020), we found that the binary CoM in the prograde runs starts moving on a nearly circular orbit about the centre of the system shortly after the binary formation time. In this section, we investigate such behaviour in detail. In order to characterize the binary CoM motion we first need to define a reference centre of the host stellar system. To define the system CoM to coincide with the binary CoM. We proceed computing the CoM of the stars contained within a radius of $2.35 r_0$ and then re-centering the whole system at that position. The iteration is repeated five times per snapshot.

All our results are presented in a reference frame centered in the above defined position.⁵

Fig. 3 shows the 3-dimensional trajectory of the MBHB CoM for all the simulated models. The top panel in Fig. 4 reports the temporal evolution of the distance between the MBHB CoM and the host centre (R_b) after the binary formation time. For co-rotating models, soon after the binary formation time $t_{\rm bf}$, the MBHB CoM starts orbiting the host centre with a rapidly increasing R_b . After just few tens of time units the CoM settles on a nearly stable orbit. In particular, equal mass binaries show a faster rise of the CoM radius compared to the lower mass ratio cases. Moreover, the higher the binary mass ratio, the larger the final orbital radius: the two differ by nearly a factor 2. The retrograde run does not show the same behaviour, and the binary CoM remains very close to the centre, only experiencing the traditional Brownian wandering (as detailed below). Table 2 reports the mean value of the final CoM radius for each model, computed averaging R_b over the time interval from t = 75, where all models have settled around a nearly constant value, to t = 175, along with the binary influence radius, R_{inf} , averaged over the same time interval. Bottom panels of Fig 4 show the time evolution of the binary CoM orbit in the x and y-coordinate (left and right panel, respectively) for the run 3Pe, thus pointing out the quasi-periodicity of the binary CoM orbit. In co-rotating runs hosting equal-mass binaries the influence radius is $R_{inf} = 0.22$ while for co-rotating unequal-mass binaries is $R_{inf} \simeq 0.16$. This difference is, at least partially, due to the different total mass of the MBHB ($M_b = 0.01$ if q = 1, $M_b = 0.00625$ for q = 1/4). The binary CoM oscillation in the prograde runs is much larger than the binary separation (see e.g. the values of 1/a in Fig. 1), but smaller than the MBHB influence radius by a factor 3-5 for the equal mass and by a factor 6 - 13 for the unequal mass cases.

Note that the binary CoM oscillation found in the prograde runs is different than the traditional MBHB Brownian motion (see e.g. Merritt 2001; Chatterjee et al. 2003; Milosavljević & Merritt 2003; Bortolas et al. 2016). The latter is caused by the fact that slingshot ejections of stars with isotropic velocities w.r.t. the binary CoM induce a recoil in the binary CoM in random directions. The associated displacement is contrasted by the effect of dynamical friction onto the binary as a whole: These two phenomena balance

MBHB hardening in rotating systems 5

each other and result in a small and non-coherent wandering of the binary CoM, which however does not exhibit, on average, any net angular momentum. The typical scale of the traditional Brownian wandering is smaller than the oscillation radius we find in prograde runs. In fact, the Brownian wandering radius scales as

$$r_{\rm Brown} \propto (m_{\star}/M_{\rm b})^{1/2} \tag{5}$$

1 /0

where m_{\star} is the typical particle mass in the run and $M_{\rm b}$ is the binary total mass (Merritt 2001). Bortolas et al. (2016) report a value of $r_{\rm Brown} \approx 0.008$ for $m_{\star}/M_{\rm b} \approx 2 \times 10^{-4}$ in a system whose initializing properties are analogue to the ones considered in the present work (i.e. an initial Hernquist profile with unitary scale radius and total mass). By rescaling this value via Eq. 5 we can infer the magnitude of the Brownian wandering in our runs: the computed values are shown in the left-hand column of Tab. 2, and as error-bars in the upper-right panel of Fig. 4. The Brownian radius is significantly smaller than the oscillation radius for prograde runs with the best adopted resolution, especially for the equal mass cases. The binary CoM displacement found in the retrograde case is instead compatible with being caused by the traditional Brownian motion. It is reasonable to interpret the trends shown in the upper panel of Fig. 4 for prograde runs as the combination of the net rotation of the binary CoM, induced by the system rotation, and the traditional Brownian motion, that is likely responsible for at least part of the noise in the plotted curves. This idea is supported by the fact that the runs featuring a larger N are less noisy than the lower resolution ones, as expected from Eq. 5; part of the oscillations in the trend of the CoM radius (especially at early times, and in the low-resolution cases) is due to the fact that the CoM orbital motion does not span a perfectly circular orbit, but exhibits some residual eccentricity. It is also important to notice that the final radius at which the MBHB CoM settles does not depend on the number of particles adopted in the run, supporting the fact that the CoM oscillations are not an effect of limited resolution (which instead plays a significant role in the traditional Brownian motion, Eq. 5).

3.3 Effect of the MBHB center of mass motion on binary hardening

In this section we explore the impact of the CoM oscillation on the MBHB hardening rate. This aspect is relevant as the MBHB CoM wandering allows it to explore a region of space where it can interact with stars which otherwise would not be able to approach the binary. In this way, the binary loss cone can be considered to be always full: the CoM oscillation may thus enhance the binary shrinking efficiency even for spherical systems in the collisionless limit.

To quantify the efficiency at which the binary shrinks, it is customary to define the binary hardening rate *s* as the time derivative of the inverse semi-major axis:

$$s = \frac{\mathrm{d}}{\mathrm{d}t} \left(\frac{1}{a}\right). \tag{6}$$

This quantity is a measure of the binary energy loss as a function of time. Fig 5 shows the time evolution of the hardening rate for the presented runs, and it is computed by fitting the slope of the inverse semi-major axis over short time intervals ($\Delta t = 1.25$). The hardening rate evolution for the prograde runs does not show a substantial dependence on the number of particles for each fixed mass ratio, and it stabilizes to $s \approx 10$ ($s \approx 15$) for equal (unequal) mass binaries. On the other hand, the retrograde run (R2e) features a significantly smaller hardening rate (nearly a factor 2 smaller) compared to the

⁵ Note that the strategy described here to find the centre of the stellar distribution is the same used for anchoring the binary at runtime for run AP3e. In addition, we explored another possibility for computing the centre of the system: we recursively computed the CoM of particles in a shrinking sphere whose maximum (minimum) radius was set to $100r_0$ (1.5 r_0); the radius was halved at each iteration. We found a very good match between the two described centering strategies, with mismatches much smaller that the wandering radius R_b .

6 L. Varisco et al.

prograde equal mass runs. The fact that the retrograde run does not feature any oscillation about the centre apart from the traditional Brownian wandering, contrarily to the prograde cases, is an indication of the fact that the binary coherent oscillations ensure a more efficient loss cone refilling.

In order to have a deeper insight on the role of the binary oscillation on the loss-cone refilling, we performed a run forcing the co-rotating binary in the P3e model to stay anchored to the system's center (A3Pe model), as detailed in Sec. 2. In Fig. 6 the hardening rate of the anchored binary in AP3e is compared to that of the free co-rotating binary in the same resolution run, P3e, and of the counter rotating run, R2e. What emerges is that once the binary CoM orbital motion is inhibited, the binary hardening rate is nearly equal to that of the counter-rotating case. This is a very strong indication of the fact that the loss cone refilling within rotating systems hosting a prograde binary is induced by the MBHB CoM oscillation.

3.4 CoM evolution for a single MBH

In order to better understand the nature of the MBHB wandering, and especially if slingshot interactions with passing stars are the responsible for the non-Brownian oscillation of prograde binaries, we perform an additional run in which we manually merge the MBHB in model P2e into a single MBH at time t = 70. From this moment on, we track the displacement of the single MBH from the centre of the stellar distribution as a function of time. Fig. 7 shows that, after the forced binary coalescence the MBH gradually sinks back towards the center of the stellar distribution, and it stabilizes its oscillation radius to ≈ 0.01 by $t \approx 100$; the final radius nearly coincides with its expected Brownian wandering radius (see Eq. 5 and Tab. 2).⁶ This behavior is a strong indication of the fact that slingshot interactions with the binary sustain its CoM displacement and oscillation about the centre; once the binary has merged, the single MBH can sink back near the origin of the distribution as a result of dynamical friction. This proves that single MBHs only experience the traditional Brownian wandering, regardless of the system rotation.

4 MODELLING OF THE COM EVOLUTION

To explain the behavior of the MBHB CoM in spherical rotating models, it is important to consider that, in the prograde scenario, virtually all stars approach the binary with a *z* component of their angular momentum aligned with the binary angular momentum and typically larger than that of the binary, at least for the stages just after the binary formation, during which the binary external angular momentum experiences a significant growth. In addition, in the prograde runs, the binary eccentricity remains always very close to 0, or in other words, the MBHB has nearly the maximum angular momentum allowed for that given semi-major axis. At each prograde interaction, each star is thus likely to enhance the binary angular momentum. This enhancement can result in (i) an enlargement of the binary semi-major axis, but this almost never happens, as the interactions are typically found to shrink the binary (Fig. 1); (ii) a reduction of the binary eccentricity, which is however already

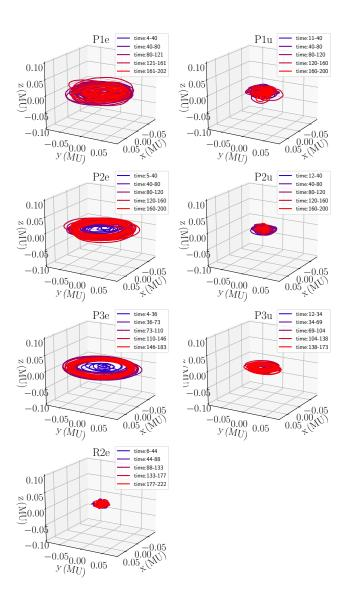


Figure 3. The figures show the three dimensional evolution of the MBHB CoM trajectory for each of the runs presented in the current study. In each panel, the color code maps different time intervals in the orbital evolution, as shown in the legend. The initial time corresponds to the instant at which a bound Keplerian binary forms.

near its minimum, and it cannot decrease further; (iii) an enhancement of the external angular momentum of the binary, which is then the only viable option. In this situation, the time variation of the external binary angular momentum⁷ $L_{\text{ext}} = M_b R_b v_b$, with R_b , v_b radius and velocity of the binary CoM, should be equal to the rate at which the binary encounters stars times the typical angular momentum gained by the binary for each encounter. The stellar encounter rate can be written as $dN/dt = 2\pi G M_b a n_\star / \sigma$, where *a* is the binary semimajor axis, while n_\star and σ respectively represent the stellar number density and velocity dispersion about the binary; the typical angular momentum exchange per stellar interaction is

⁶ Note that the Brownian wandering radius of a single MBH is expected to be nearly equal to the one of a binary with the same mass (Eq. 5, Merritt 2001).

⁷ Here we assume that the external binary angular momentum is aligned with the system rotation, as we find in our runs, and that the binary CoM orbital motion remains perfectly circular.

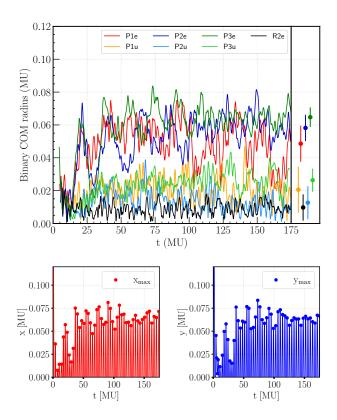


Figure 4. Upper panel: on the left is shown time evolution of the MBHB CoM radius R_b for the different runs presented in the paper; on the right, the dots indicate, for each run, the value of the binary CoM radius averaged between t = 75 and t = 175, while the error bars show the amplitude of the Brownian wandering radius (see Tab. 2). Bottom panels: on the left is shown the time evolution of the binary CoM orbit in the x-coordinate for run P3e, the dots indicating the local maxima. The analogus is shown on the right panel for the orbit in the y-coordinate.

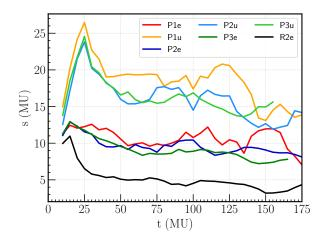


Figure 5. Time evolution of the hardening rates (Eq. 6) for the different runs presented in the paper.

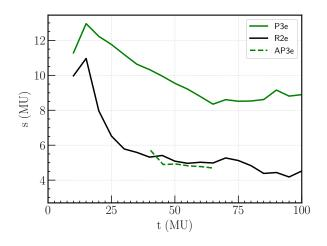


Figure 6. Time evolution of the hardening rates (Eq. 6) for the prograde equal mass run P3e, the retrograde equal mass run R2e and the model AP3e, in which the CoM of the equal mass, prograde binary is fixed at the centre of the stellar distribution. If the binary is anchored in the centre, its hardening rate gets very similar to that of the retrograde run.

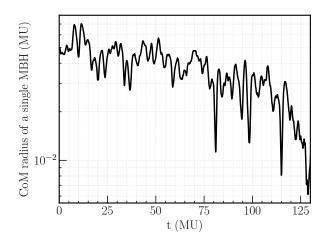


Figure 7. Displacement from the centre of the stellar distribution of a single MBH initialized by manually merging the binary in run P2e. Time t = 0 corresponds to the instant at which the MBHs in the progenitor binary are merged. The MBH gradually inspirals towards the centre of the system in response to dynamical friction, and it does no longer exhibit coherent oscillations about the system centre.

 $\Delta L_{\star} \approx (m_{\star}/M_{\rm b})L_{\rm int}$, where $L_{\rm int} = \mu \sqrt{GM_b a}$ is its internal angular momentum (in the – verified – assumption of a circular binary), and μ is the reduced mass of the binary. It follows that

$$\frac{dL_{\text{ext}}}{dt} = \frac{2\pi G\rho}{\sigma} \mu \sqrt{GM_b a^3},\tag{7}$$

where $\rho = m_{\star}n_{\star}$. The CoM velocity v_b is the circular velocity at the radius of the binary CoM; since the density profile remains nearly flat in the central region after the initial scouring, we can write

$$v_b = \sqrt{\frac{4\pi G\rho}{3}} R_b,\tag{8}$$

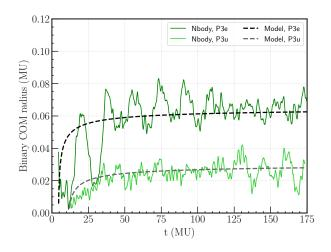


Figure 8. Time evolution of the binary CoM displacement from the centre of the system, R_b , as obtained from the simulations (solid lines) and from our theoretical modelling (Eq. 11). For model P3e we solved Eq. (11) assuming $\rho = 0.8$, $\sigma = 0.7$, $a_0 = 0.05$, s = 10 and we initialize $R_b = 0$ at t = 7.5; for model P3u we set $\rho = 2$, $\sigma = 0.75 a_0 = 0.01$, s = 15 and we initialize $R_b = 0$ at t = 12. These are characteristic values we extracted from the simulation. The most uncertaity is associated to the choice of a_0 , as better detailed in the text and in footnote 9.

i.e. the expected circular velocity at R_b ; we checked the validity of this expression, and we found a very good match in our runs. On the right-hand side of Eq. 7, *a* exhibits the strongest dependence on time (see e.g. 1/a in Fig. 1): from Eq. 6 we can write

$$a(t) = \frac{a_0}{1 + a_0 st},\tag{9}$$

with $a_0 = a(t = 0)$.⁸ In this model we neglect the much milder time dependence of σ (whose value within a radius of $\approx R_b$ only varies by nearly 10 per cent in our models) and ρ (which nearly halves its value at $\approx R_b$ by the end of the integrations). Combining Equations (7, 8, 9) we obtain

$$\frac{d}{dt}R_{b}^{2} = \sqrt{\frac{3\pi G^{2}\rho}{\sigma^{2}}\frac{\mu^{2}}{M_{b}}a^{3}(t)},$$
(10)

whose solution reads, setting $R_b^2 = 0$ at $t = t_0$

$$R_{b} = \sqrt{\frac{2A}{B} \left(1 - \frac{1}{\sqrt{1 + B(t - t_{0})}} \right)}$$
(11)
$$A = \sqrt{\frac{3\pi G^{2} \rho}{\sigma^{2}} \frac{\mu^{2}}{M_{b}} a_{0}^{3}} \qquad B = a_{0}s;$$

it is obviously valid only for $t \ge t_0$.

Fig. 8 compares the evolution of R_b in the simulations to what obtained from the above equation, for models P3e and P3u: our model seems to well reproduce the data. It is worth noting that the normalization of the curve in the plots (i.e., the value of $\sqrt{2A/B}$) is somewhat arbitrary, depending on the value one picks for the MBHB

semimajor-axis a_0 at which R_b starts growing.⁹ This is due to the fact that the angular momentum exchange is proportional to the internal binary angular momentum, which is much larger near the binary formation time and strongly declines later. This also means that the interactions effectively displacing the binary from the centre are those occurring shortly after the binary formation time, while the ones occurring later impact less and less the external binary angular momentum evolution.

It is also worth accounting for the fact that dynamical friction should be acting on the binary CoM to bring it back to the centre, as it happens for the single MBH (Fig. 7). While in the beginning of the evolution the simulations clearly show that dynamical friction is subdominant compared to stellar interactions in inducing the evolution of R_b , this could be no longer true at later times. In order to check the relative importance of the two effects, we can compare the torque on the binary CoM on the right-hand side of Eq. 7 to the torque we expect from dynamical friction.

However, the magnitude of dynamical friction in the present configuration cannot be trivially estimated, owing to the fact that the binary moves very close to the centre of a cored stellar distribution, in which fast moving stars may have an important contribution, and in which the estimate of the minimum and maximum impact parameter can be somewhat arbitrary. For this, we estimated the DF empirically, only focussing on the equal mass prograde runs. We start considering the time over which the single MBH of run P2u shown in Fig. 7 is dragged back into the centre, given its initial angular momentum $L_{\text{ext}} = M_b R_b v_b(R_b) \approx 6 \times 10^{-5}$ (Tab. 2 and Eq. 8), to write the associated dynamical friction torque as $dL_{\rm DF}/dt \approx \Delta L_{\rm ext}/\Delta t \approx 5 \times 10^{-7}$. This should be compared to the right hand side of Eq. 7, which can be rewritten, for the equal mass prograde cases, as $dL_{\text{ext}}/dt \approx 1.8 \times 10^{-3} a^{3/2}$; this implies the two contributions to the evolution of the binary external angular momentum to be equal for $a \approx 4.3 \times 10^{-3}$, and dynamical friction to be a factor 10 more efficient than stellar interactions at $a \approx 9.2 \times 10^{-4}$. As a consequence, we expect that the binary should sink back towards the centre less than a hundred time units after the end of our prograde runs at $t \approx 180$.

The model presented so far also allows to understand why the CoM does not undergo analogous oscillations in the retrograde scenario: in that case, stars can only deposit angular momentum that has opposite sign compared to the binary one, thus they reduce the binary internal angular momentum instead of inducing a net oscillation in its CoM: this is supported by the fact that the eccentricity undergoes a continuous growth in the counter-rotating run (Fig. 1). In principle, over sufficiently long timescales, the counter-rotating binary is expected to eventually flip the sign of its angular momentum and finally circularize (Sesana et al. 2011; Gualandris et al. 2012). However, since the external angular momentum growth occurs about the binary binding, and it is much less efficient at later times, we expect counter-rotating binaries to always remain close to the centre, even once they become prograde.

⁸ Note that, in principle, this expression is valid only when the binary is hard, but for simplicity we assume it to be valid from the moment R_b starts increasing; this is an approximation, but it is supported by the relatively limited variation of s(t) in Fig. 5.

⁹ Shortly after the binary formation (and in coincidence with the onset of the growth of R_b) the binary shrinks very quickly. Given the dependence of $R_b \propto a_0^{3/4}$, by picking different values of a_0 we obtain curves whose value gets larger or smaller by a factor of a few; we believe this uncertainty is intrinsic in our simple treatment and we still believe our modelling can capture the evolution of R_b to a decent degree.

5 DISCUSSION AND CONCLUSION

In this paper we tested the effect of spherical rotating stellar systems onto the dynamics of forming MBHBs. While we are perfectly aware that realistic rotating systems typically display some degree of flattening, we investigated rotating spherical systems as this allowed us to isolate the effect of rotation, avoiding additional effects possibly caused by the the global torques induced by deviations from spherical symmetry¹⁰.

We found that prograde binaries (i.e. binaries with an angular momentum aligned with the net angular momentum of the stellar core) are forced out of the centre of their host galaxies due to the interaction with their background. The CoM of prograde binaries starts moving on quasi-circular orbits around the centre of the stellar core. Such motion is considerably larger than the typical Brownian wandering experienced by MBHBs evolving in isotropic backgrounds, and introduces a time-dependence in loss-cone of the binaries, that remains full during their whole shrinking. We demonstrated through dedicated numerical experiments that such results (the enhanced binary CoM wandering and the fast hardening rate) are not valid for retrograde binaries nor for single MBHs: indeed the artificial merger of a wandering prograde MBHB leads to the return of the MBH remnant to the centre of the system, demonstrating that the physical process driving the CoM motion is the energy and angular momentum exchange between (prograde) binaries and single stars.

Our investigation improves upon the previous papers presenting the circling of the binary CoM and the binary enhanced hardening evolving in rotating axi-symmetric systems (Holley-Bockelmann & Khan 2015; Mirza et al. 2017; Khan et al. 2020) in two respects: (1) The deviations from spherical symmetry in the initial condition of such seminal investigations prevented a clear identification of the physical driver of the observed binary evolution. Indeed, in such geometries the global torques exerted by the whole stellar distribution onto single stars could play a role in the refilling of the loss-cones of the MBHBs (but see Vasiliev et al. 2015, for a different point of view). With our simplified (spherical) stellar distribution we proved that rotation alone can cause both the MBHB circling and the boosted hardening observed; (2) we complemented our numerical study with a phenomenological analytical model that reproduces the evolution of the binary CoM observed in the prograde runs, strenghtening the proposed physical interpretation of the behavious observed in the simulations.

A remarkable difference between our results and those obtained by Holley-Bockelmann & Khan (2015) regards the hardening rates of retrograde binaries. In the rotating-spherical scenario we find that retrograde binaries shrink at a significantly slower pace than their prograde counterparts, while such difference is not observed in the rotating-flattened scenario discussed by Holley-Bockelmann and collaborators. In our analytical model the different behaviours are due to the absence of any binary CoM motion larger than the Brownian motion typically observed in isotropic systems, that prevent any significant collisionless loss-cone refilling associated to the motion of the binary CoM. The disagreement with the findings of Holley-Bockelmann & Khan (2015) could, in principle, be due to the different geometries of the stellar distributions, motivating further modeling of axi-symmetric systems.

Our analytical model and our numerical experiments agree on

 M_{\odot} , in the mass range detectable by the forthcoming LISA mission, clear rotation is commonly observed at low redshift both at galactic and sub-kpc scales (e.g. Kormendy 2013). It is yet unclear for which mass ratios and up to which redshift the same rotationally dominated structures are expected in galaxy mergers. Dedicated observational studies and detailed analyses of cosmologically motivated galaxy merger simulations are needed to properly gauge the impact of the presented results on the whole population of MBHBs.

MBHB hardening in rotating systems

the fact that MBHBs experience the most external angular momentum growth right after their formation, at large semi-major axes. This

implies that binaries forming with their internal angular momentum

significantly offset from that of the surrounding environment would

neither experience the CoM circling nor the enhanced hardening¹¹,

as they would have shrunk their semi-major axis significantly be-

fore getting aligned with the environmental angular momentum. It

is however possible that, in systems with a significant amount of

rotation at large scales, the internal angular momentum of the form-

ing binaries is already aligned with the angular momentum of the

surrounding environment. Such configurations are expected even

for initially strongly misaligned galaxy mergers, as (1) at large scale

dynamical friction onto rotating systems would act on the massive

bodies dragging them towards a prograde, circular orbit (e.g. Dotti

et al. 2006; Bonetti et al. 2020, 2021), and (2) the same process

can take place even at smaller scales immediately before the binary

MBHBs depends ultimately on the typical dynamical properties of

their hosts. For light host galaxies hosting light MBHs $10^5 - 10^7$

The relevance of the background rotation for the evolution of

formation (Mirza et al. 2017; Khan et al. 2020).

9

ACKNOWLEDGEMENTS

A.S. and E.B. acknowledge financial support provided under the European Union's H2020 ERC Consolidator Grant "Binary Massive Black Hole Astrophysics" (B Massive, Grant Agreement: 818691). We acknowledge the CINECA Award N. HP10C4GJTF for the availability of high performance computing resources and support.

DATA AVAILABILITY STATEMENT

The data underlying this article will be shared on reasonable request to the corresponding author.

REFERENCES

- Aarseth S. J., 2003, Gravitational N-Body Simulations
- Amaro-Seoane P., et al., 2017, arXiv e-prints, p. arXiv:1702.00786
- Arzoumanian Z., et al., 2020, ApJ, 905, L34
- Begelman M. C., Blandford R. D., Rees M. J., 1980, Nature, 287, 307
- Berczik P., Merritt D., Spurzem R., Bischof H.-P., 2006, ApJ, 642, L21
- Bonetti M., Bortolas E., Lupi A., Dotti M., Raimundo S. I., 2020, MNRAS, 494, 3053
- Bonetti M., Bortolas E., Lupi A., Dotti M., 2021, MNRAS, 502, 3554
- Bortolas E., Gualandris A., Dotti M., Spera M., Mapelli M., 2016, MNRAS, 461, 1023
- Bortolas E., Mapelli M., Spera M., 2018a, MNRAS, 474, 1054

Bortolas E., Gualandris A., Dotti M., Read J. I., 2018b, MNRAS, 477, 2310

¹¹ But see the discussion above about the comparison with Holley-Bockelmann & Khan (2015).

¹⁰ Note that Holley-Bockelmann & Khan (2015) and Khan et al. (2020) do indeed have flattened systems, but the rotation in their models is artificially introduced using our same procedure.

10 L. Varisco et al.

Capuzzo-Dolcetta R., Spera M., Punzo D., 2013, Journal of Computational Physics, 236, 580 Chandrasekhar S., 1943, ApJ, 97, 255 Chatterjee P., Hernquist L., Loeb A., 2003, ApJ, 592, 32 Croton D. J., et al., 2006, MNRAS, 365, 11 Desvignes G., et al., 2016, MNRAS, 458, 3341 Dotti M., Colpi M., Haardt F., 2006, MNRAS, 367, 103 Dotti M., Sesana A., Decarli R., 2012, Advances in Astronomy, 2012, 940568 Event Horizon Telescope Collaboration et al., 2019, ApJ, 875, L1 Gualandris A., Dotti M., Sesana A., 2012, MNRAS, 420, L38 Gualandris A., Read J. I., Dehnen W., Bortolas E., 2017, MNRAS, 464, 2301 Hernquist L., 1990, ApJ, 356, 359 Holley-Bockelmann K., Khan F. M., 2015, ApJ, 810, 139 Hopkins P. F., Hernquist L., Cox T. J., Kereš D., 2008, ApJS, 175, 356 Kauffmann G., Haehnelt M., 2000, MNRAS, 311, 576 Khan F. M., Just A., Merritt D., 2011, ApJ, 732, 89 Khan F. M., Holley-Bockelmann K., Berczik P., Just A., 2013, ApJ, 773, 100 Khan F. M., Mirza M. A., Holley-Bockelmann K., 2020, MNRAS, 492, 256 Klein A., et al., 2016, Phys. Rev. D, 93, 024003 Kormendy J., 2013, Secular Evolution in Disk Galaxies. p. 1 Kormendy J., Ho L. C., 2013, ARA&A, 51, 511 Merritt D., 2001, ApJ, 556, 245 Merritt D., Milosavljević M., 2005, Living Reviews in Relativity, 8, 8 Merritt D., Poon M. Y., 2004, ApJ, 606, 788 Mikkola S., Valtonen M. J., 1992, MNRAS, 259, 115 Milosavljević M., Merritt D., 2001, ApJ, 563, 34 Milosavljević M., Merritt D., 2003, ApJ, 596, 860 Mirza M. A., Tahir A., Khan F. M., Holley-Bockelmann H., Baig A. M., Berczik P., Chishtie F., 2017, MNRAS, 470, 940 Nishizawa A., Berti E., Klein A., Sesana A., 2016, Phys. Rev. D, 94, 064020 Nitadori K., Makino J., 2008, New A, 13, 498 Perera B. B. P., et al., 2019, MNRAS, 490, 4666 Peters P. C., 1964, Physical Review, 136, 1224 Preto M., Berentzen I., Berczik P., Spurzem R., 2011, ApJ, 732, L26 Quinlan G. D., 1996, New A, 1, 35 Rasskazov A., Merritt D., 2017, ApJ, 837, 135 Reardon D. J., et al., 2016, MNRAS, 455, 1751 Sesana A., Haardt F., Madau P., 2006, ApJ, 651, 392 Sesana A., Haardt F., Madau P., 2007, ApJ, 660, 546 Sesana A., Vecchio A., Colacino C. N., 2008a, MNRAS, 390, 192 Sesana A., Haardt F., Madau P., 2008b, ApJ, 686, 432 Sesana A., Gualandris A., Dotti M., 2011, MNRAS, 415, L35 Vasiliev E., Merritt D., 2013, ApJ, 774, 87 Vasiliev E., Antonini F., Merritt D., 2015, ApJ, 810, 49 Volonteri M., Haardt F., Madau P., 2003, ApJ, 582, 559 Wang L., Berczik P., Spurzem R., Kouwenhoven M. B. N., 2014, ApJ, 780, 164

This paper has been typeset from a TEX/LATEX file prepared by the author.